

RTU with integrated solar charger & communication ports



DATASHEET

- 5 Configurable Inputs and Outputs
- Wide choice of communications options
- ISaGRAF 61131-3 ready (order CC030A-URTT to activate)
- Integrated Solar or 10-30Vdc Power
- SD Memory Card Logging
- Modbus support
- Very low power operation

Features

- 10 30V dc or direct solar powered.
- Low power consumption for battery applications
- 5 Inputs and/or Outputs (Analogue or Digital)
- SD Memory Card Slot for off-line data logging.
- On-board temperature sensor and voltage monitor



- Integral Real-Time Clock with Battery Backup
- Programmable for a wide range of applications.
- Wide operating temperature range
- Compact size for tight spaces
- Convenient DIN Rail or surface mounting

Overview

The **Teleterm S3** series is a state-of-the-art RTU (Remote Terminal Unit) range designed to expand the possibilities of remote monitoring and control by providing a cost effective platform with a wide range of features for very low I/O count applications where power is limited.

Communication

Communications options include GSM/GPRS or EDGE/ HSPA UMTS, 4G, CDMA and, 868MHz and 900MHz licence free radio bands, and RS232 and RS485 serial ports.

Inputs

The Teleterm S3 comes with 5 universal I/O that can be configured for analogue or digital input or output according to your needs.

Built in RS232/485 port

The on board RS232/485 ports can be used to acquire data from other third party devices using the Modbus protocol, or by downloading a custom software protocol "plug-in". This feature allows a wide variety of third party devices to be supported.

Low Power Consumption

The low power consumption of the Teleterm S3 makes it suitable for use in solar powered and battery powered applications. A solar regulator is built into the Teleterm S3.

Programming

The Teleterm S3 series can be programmed in the optional ISaGRAF, an industry standard programming environment for all five IEC61131-3 programming languages, providing the ability to do local control, and custom logic.

Built-in Data Logging

The Teleterm S3 also incorporates a microSD memory card slot to support local data logging.

Typical Applications

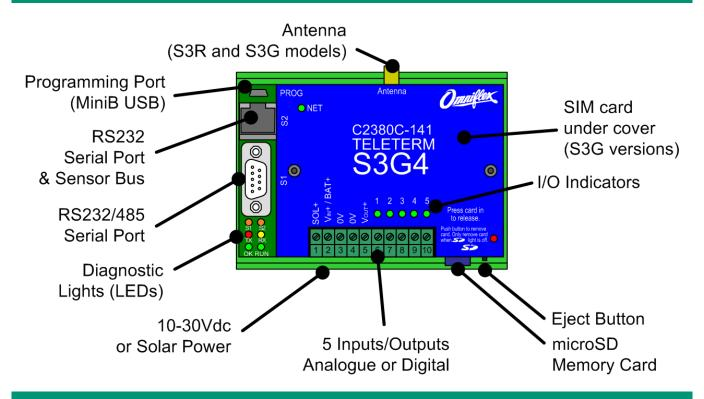
Typical Applications for the S3 include:

- Remote Site Monitoring
- Remote Meter Reading.
- Environmental Monitoring
- Remote Valve Control
- Flow monitoring
- Reservoir Level Monitoring
- Irrigation Monitoring and Control
- Tank Level Monitoring

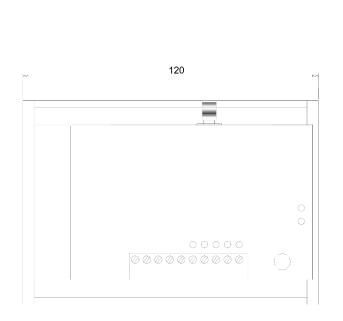


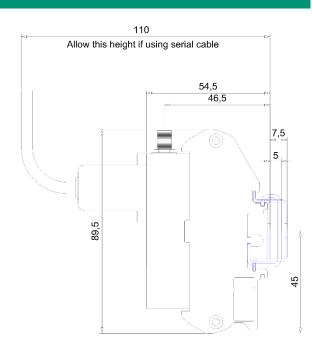


General Layout



Mechanical Dimensions









Model Number C2380C

RTU with integrated solar charger & communication ports

Communications Options by Model

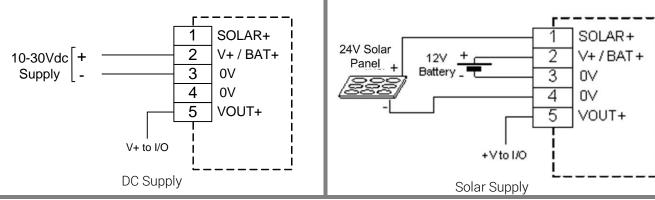
Product Name	Order Code	Notes	5 I/O	RS232 + RS232/ RS485 Ports	4G/LTE CAT1 Port	5G Cat M1 /NB2	868MHz 500mW Radio Port	920MHz 1W Radio Port
S3	C2380C-0			\checkmark				
S3G4	C2380C-141	1,2	\checkmark	V				
S3G4	C2380C-142	1,3		V				
S3G5	C2380C-151	1,4		\checkmark				
S3R4	C2380C-34	5,6		\checkmark				
S3R6	C2380C-36	5,7					\checkmark	

NOTES:

- 1. The S3G version is available in a number of options to conform to different GSM based networks. Please ensure that the correct unit is specified for your application.
- 2. The 4G/LTE port is a CAT1 interface operating on bands B1/B3/B7/B8/B20 and B28A. This is suitable for use in UK, Europe, and South Africa. Consult the factory for specific compatibility with your region's network.
- 3. The 4G/LTE port is a CAT1 interface operating bands B1/B3/B5/B7 and B28. This is suitable for use in Australia and New Zealand. Consult the factory for specific compatibility with your region's network.
- 4. The 5G/LTE is a CAT1 interface operating on bands B1, B2, B3, B4, B5, B8, B12, B13, B18, B19, B20, B25, B26, B28, B66, B71 and B85. This is suitable for use in multiple regions. Consult the factory for specific compatibility with your region's network.
- 5. The S3R versions are available in several radio band options to comply with different country regulations. Please ensure that the correct unit is specified for your application.
- 6. 920MHz Band is suitable for use in USA, Australia, and New Zealand
- 7. 868MHz Band is suitable for use in Europe, and South Africa.

Power Supply Options

The S3 series is equipped with 4 versatile input/output points (I/O points or IOP's). Each I/O point can be individually configured from the options given in the following table:







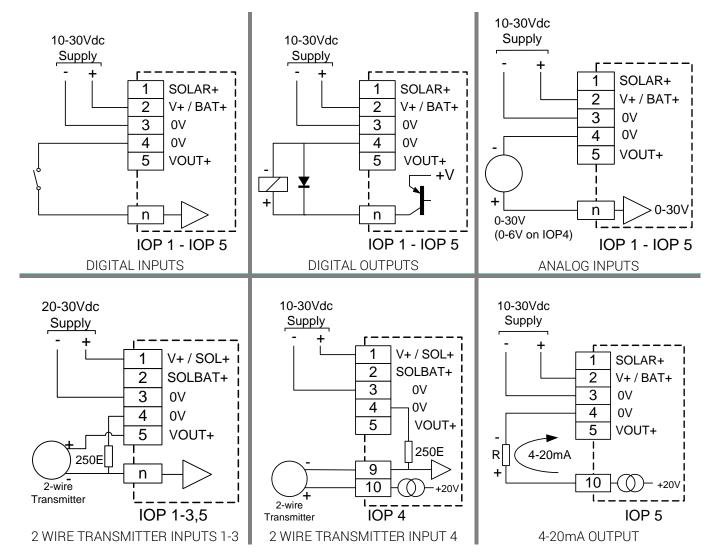
Input/Output Configurable Options

RTU with integrated solar charger & communication ports

The S3 series is equipped with 5 versatile input/output points (I/O points or IOPs). Each I/O point can be individually configured from the options given in the following table

I/O Point	Terminal (n)umber	Digital Input	Analogue Input	Digital Output	Analogue Output
1	6	Yes	0-30Vdc	Yes	1
2	7	Yes	0-30Vdc	Yes	-
3	8	Yes	0-30Vdc	Yes	-
4	9	Yes	0-6Vdc/0-25mA	Yes	-
5	10	Yes	0-30Vdc	Yes	0-25mA

- Note 1: See the "Specifications" section of this document for detailed specifications of each I/O point option.
- Note 2: All Digital Inputs can be configured as Pulse Counters or Hours Counter.
- Note 3: All Digital Outputs can be configured as Pulse outputs (normally ON or normally OFF).
- **Note 4**: The Analogue output has the capacity to drive 800 Ohm loads at 25mA over the entire range of supply voltage. This allows this output to be used as a 24Vdc power source for powering two wire transmitters even on 12V solar power.











RTU with integrated solar charger & communication ports

Specifications

Inputs/Outputs				
All S3 RTU's have 5 Input/Output Points (IOP configurable in software as analogue or digital, inputs or outputs.) (See the table above for a matrix of available functions for each I/O Point.)				
As a Digital Input (IO Point	s 1 to 5)			
Туре	Current Sink (Switch to +V to operate)			
Input Impedance	5 kohms nominal.			
Input OFF Condition	Input < 2Vdc			
Input ON Condition	Input > 3Vdc			
Functions	Software selectable as: ON/OFF Status Counter Input (counts OFF to ON transitions at 50Hz max). Hours Input (counts hours while input is ON to resolution of 0.01 hours).			
As a Digital Output (IO Poi	nts 1 to 5)			
Туре	Voltage Source (Solid State Switch to +V)			
ON State Rated Current	< 100mA maximum per output < 500mA total for all outputs simultaneously			
ON State Voltage	> (V _{supply} - 3V) at maximum rated load			
OFF State Current	< 0.1mA at maximum supply voltage			
Functions	Software selectable as: ON/OFF ON Pulse (configurable 10ms - 300s) OFF Pulse (configurable 10ms - 300s)			
As an Analogue Input (I/O Points 1-3,5)				
Туре	Voltage Input referenced to 0V supply.			
Range	0-30Vdc maximum			
Accuracy	< 0.1% of reading +10mV			
A/D Resolution	7mV nominal (12 bits over 30Volts)			
Digital Filtering	16 bit resolution enhanced low pass			
As an Analogue Input (I/O	Point 4)			
Туре	Voltage/Current Input referenced to 0V.			
Range	0-6Vdc / 0-25mA maximum			
Accuracy	< 0.1% of reading +2mV			
A/D Resolution	2mV nominal (12 bits over 6Volts)			
Input Termination	250 ohms (software selectable)			
Digital Filtering	16 bit resolution enhanced low pass			
As an Analogue Output (I/0	O Point 5)			
Туре	0-25mA Source into 0V connected load			
Output Voltage	>20V over 0-25mA for any supply voltage			
Maximum Load	800 ohms (20V at 25mA)			
Minimum Load	0 Ohms			

Current Range	0 to 25 mA (software smaller ranges such 1mA)		
Accuracy	< 0.25% of full scale		
General Specificatio	ns		
Power Requirements			
Power Supply Voltage	10 - 30Vdc (ripple <	5%)	
Average Current (Run Mode)	35mA at 12Vdc	18mA at 24Vdc	
Average Current (Sleep Mode)	0.25mA over 9-30Vc	lc	
IEC61131-3 Programn	ning (Optional)		
Six graphical Languages	SFC – Structured Flo FC – Flow Chart FBD – Function Bloo LD – Ladder Diagrar ST – Structured Tex IL – Instruction List	ck n	
Programming Environment	Windows PC based application Workber		
Environmental Conditi	ons		
Storage Temperature	-25°C - 85 °C (-13°F	– 185°F)	
Operating Temperature	-10°C - 60 °C (+14°F - 140°F)		
S3G Radio compliance	-10°C - 50 °C (+14°	F - 122°F)	
Mechanical			
Mounting	DIN rail, G Rail Surface mount with	kit C0010A	
Dimensions	120 x 89.5 x 59.5 mr	n	
Processor			
Туре	32 Bit ARM Process	or	
Clock Speed	72MHz (in RUN mod	de)	
Memory - Flash / RAM	512kB / 512kB		
Real Time Clock			
Resolution	10ms		
Accuracy	1 min per month		
Battery Life	> 1 year with power> 5 years with power	r on.	
Battery Type	3V Lithium Cell type	CR1220	
Compliance with Stan	dards		
Safety	EN 60950		
Emissions	EN 55011		
Immunity – ESD	IEC 61000-4-2, level 3		
Immunity – RF Fields	IEC 61000-4-3, level	3	
Immunity – Fast Transients	IEC 61000-4-4 2 kV – DC power por 1 kV – input/output		







Model Number C2380C

RTU with integrated solar charger & communication ports

Weight				
Packed/Unpacked	350g/250g approximately			
Serial Port 1 – RS23	Serial Port 1 - RS232/485 (available on all models)			
Туре	Asynchronous serial port			
Protocols	Supports the following protocols as standard: • Conet/s • Modbus ASCII (Master or Slave) • Modbus RTU (Master or Slave) Other protocols "plugin"s may be downloaded.			
Baud Rate	300 - 38,400 baud.			
Maximum cable length	15 meters (50ft) in RS232 mode 1200m (4000ft) in RS485 mode			
Connection	9 pin sub-miniature DB9 (male).			
RS232/422/485	Selected by the wiring to the DB9 connector			

Pin Communication Standa			tion Standard
		RS232	RS485
	1	Do not connect	Rx Data + (In)
	2	Rx Data (In)	Rx Data - (In)
50 0 ₉	3	Tx Data (Out)	Do not connect
3° ° ° 7	4	Do not connect	Tx Data+ (Out)
	5	Ground	Ground
	6	Do not connect	Vcc
	7	RTS (Out)	Do not connect
	8	CTS (In)	Do not connect
	9	Do not connect	Tx Data - (Out)

Serial Port 2 - RS232 (available on all models)

Туре	Asynchronous serial port
Protocols	Supports the following protocols:
Baud Rate	300 - 38,400 baud.
Maximum cable length	15 meters (50ft) in RS232 mode
Connector	B.J12

	Pin	RS232 Connection
	1	Rx Data to S3 (In)
	2	Ground
4	3	Do not connect
1 2 3 4 5 6	4	Tx Data from S3 (Out)
	5	Do not connect
	6	Do not connect
	7	Do not connect
	8	Do not connect

Plug-in Memory Car	d (available on all models)
Туре	micro SD Memory Card (15mm x 11mm x 1.0mm)
Storage Capacity	SD Memory Card dependent: Up to 2Gb supported
Card Format	PC Compatible FAT File Format
Data Format	Data writable by user program to suit application. Any text based file format may be written such as CSV File Format compatible with Microsoft Excel etc.
Radio Network Com	munications Specifications
Teleterm S3R4 Modu	le C2380C-34 (920MHz 1W)
Operating Band	915-928 MHz
Special Radio Licence Requirements	None. (operates in licence-free ISM band)
Transmit Power	Settable 1mW (0dBm) to 1W(+30dBm)
Receiver Sensitivity	-110dBm typical
Modulation	FHSS FSK
Throughput Data Rate	9,600 bps / 128kbps (selectable)
Number of Channels	10 Frequency Hopping Sequences
Outdoor Range (Line of Sight)	Up to 10 km with dipole Up to 30 km with hi-gain antenna
Antenna	RPSMA Connector for external antenna
Approvals	Approved for use in USA and Australia
Teleterm S3R6 Modu	le C2380C-36 (868MHz 500mW)
Operating Band	SRD g3 Band (869.525 MHz)
Special Radio Licence Requirements	None. (operates in licence-free ISM band)
Transmit Power	Settable 1mW (0dBm) to 500mW(+27dBm)
Receiver Sensitivity	-109dBm typical
Modulation	FSK
Throughput Data Rate	1200 bps to19200kbps (selectable), 10% duty cycle LBT (Listen Before Talk)
Number of Channels	Up to 10 channels (depending on baud rate)
Outdoor Range (Line of Sight)	Up to 20 km with dipole Up to 40 km with hi-gain antenna
Antenna	RPSMA Connector for external antenna
Approvals	Approved for use in Europe and South Africa
Mobile Network Cor	nmunication Specifications

Teleterm S3G4 Module C2380C-141 (LTE [EMEA])				
Region/Operator	EMEA/Thailand			
Туре	LTE Cat 1 mobile network			
Network Bands	LTE-FDD: B1/B3/B7/B8/B20/B28A WCDMA: B1/B8 GSM/EDGE: B3/B8			
Regulatory Approvals	Global: GCF Europe: CE			







C2380C

RTU with integrated solar charger & communication ports

	Taiwan (China): NCC Australia/New Zealand: RCM
SIM Card	3Volt Standard SIM
Antenna	External via SMA connector.
Teleterm S3G4 Modul	le C2380C-142 (LTE [AUS/NZ])
Region/Operator	Latin America/Australia/New Zealand
Туре	LTE Cat 1 mobile network
Network Bands	LTE-FDD: B1/B2/B3/B4/B5/B7/B8/B28 LTE-TDD: B40 WCDMA: B1/B2/B5/B8 GSM/EDGE: B2/B3/B5/
Regulatory Approvals	North America: FCC Canada: IC Brazil: Anatel Taiwan (China): NCC Japan: JATE/TELEC

	Australia/New Zealand: RCM
SIM Card	3Volt Standard SIM
Antenna	External via SMA connector.
Teleterm S3G4 Modul	e C2380C-151 (LTE [MultiRegion])
Region/Operator	Multi-Region
Туре	LTE Cat M1/NB2 mobile network
Network Bands	B1, B2, B3, B4, B5, B8, B12, B13, B18, B19, B20, B25, B26, B28, B66, B71, B85
SIM Card	3Volt nano SIM
Approvals	FCC, ISED, GCF, PTCRB, Verizon, AT&T, US Cell, T-Mobile, Telus, Rogers 3, RED, Vodafone 3, Deutsche Telekom 3, KCC 3, SKT 3, Giteki, Softbank 3, KDDI 3, RCM, Telstra, ICASA 3, NCC
Antenna	External via SMA connector.

Ordering Information		
ORDER CODE	PRODUCT	DESCRIPTION
C2380C-0	Teleterm S3 [#]	Teleterm S3 Programmable RTU
C2380C -34	Teleterm S3R4 [#]	Teleterm S3R4 Programmable RTU equipped with internal 920MHz 1W FHSS licence-free radio network port (USA, Australia, NZ only)
C2380C-36	Teleterm S3R6 [#]	Teleterm S3R6 Programmable RTU 868MHz 500mW (Europe, Middle East, Africa only)
C2380C -141	Teleterm S3G4 [#]	Teleterm S3G4 Programmable RTU with GSM internal modem.4G (UK/EU/SA)
C2380C -142	Teleterm S3G4 [#]	Teleterm S3G4 Programmable RTU with GSM internal modem (4G) AU/NZ
C2380C-151	Teleterm S3G5 [#]	Teleterm S3G5 Programmable RTU with GSM internal modem LTE-M/NB2 Port
CC030A-URTT	ISaGRAF Initiation	# Order to activate ISaGRAF programming which conforms to IEC61131-3
Accessories		
M1831B	MX Programming Cable	RS232 Male DB9 connector (PC end) to FC11 (Target end) 2 metres (Used to convert Serial Port 2 to DB9).
M1833A	MX RS232/485 Serial Patch Cable	RS232/485 Female DB9 connector (S3 end) to loose ends. 2 metres.
M1838A	MX Prog Adapter	USB to MiniB Plug for Teleterm Range with MiniB Programming Port



